

Evaluating Downforce Treatments and Emergence Across Soil Texture Zones in Corn Planting

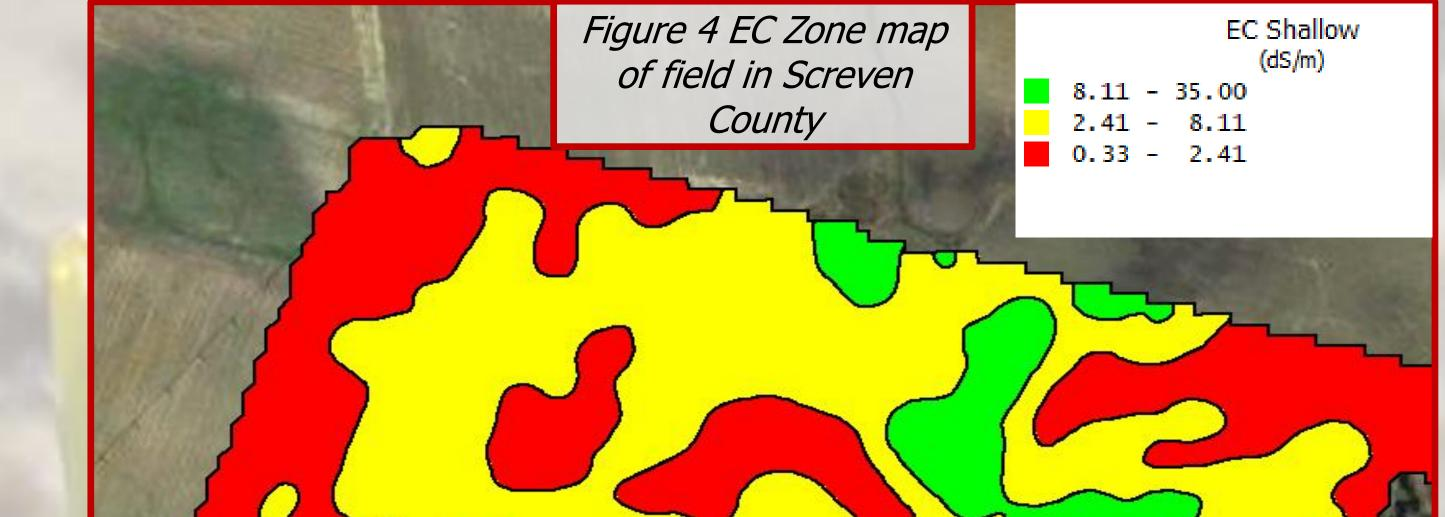
Andrew Russell Dr. Wesley Porter, Dr. Simerjeet Virk, Dr. Glen Rains University of Georgia – Tifton Department of Crop and Soil Science

Jason Mallard—UGA Extension Screven County, Pam Sapp—UGA Extension Jefferson County

Introduction

Soil textures can vary throughout a single field!

- Downforce has not historically been adjusted between fields, let alone within a single field
- Advances in planter technology (e.g. hydraulic downforce) have made realtime adjustments both possible and convenient



Different soil textures (fig. 1) have different properties, even within the same soil series Denser soil textures can make more difficult to achieve the appropriate seeding depth One field can contain a variety of textures, from light sandy to heavy clayey Soil electroconductivity acts as a rough estimate of soil density and texture

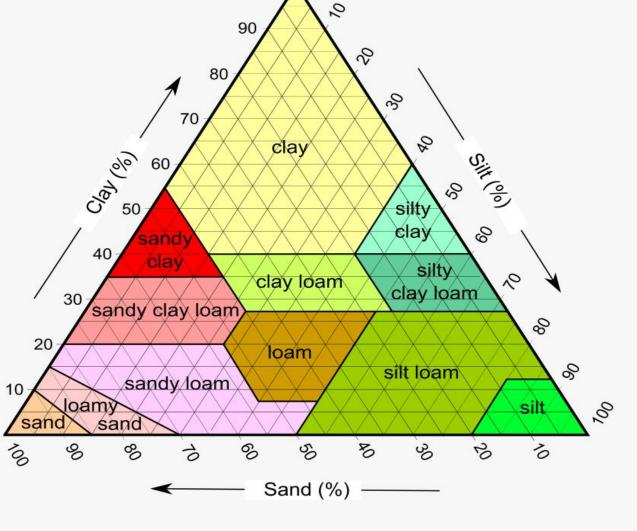


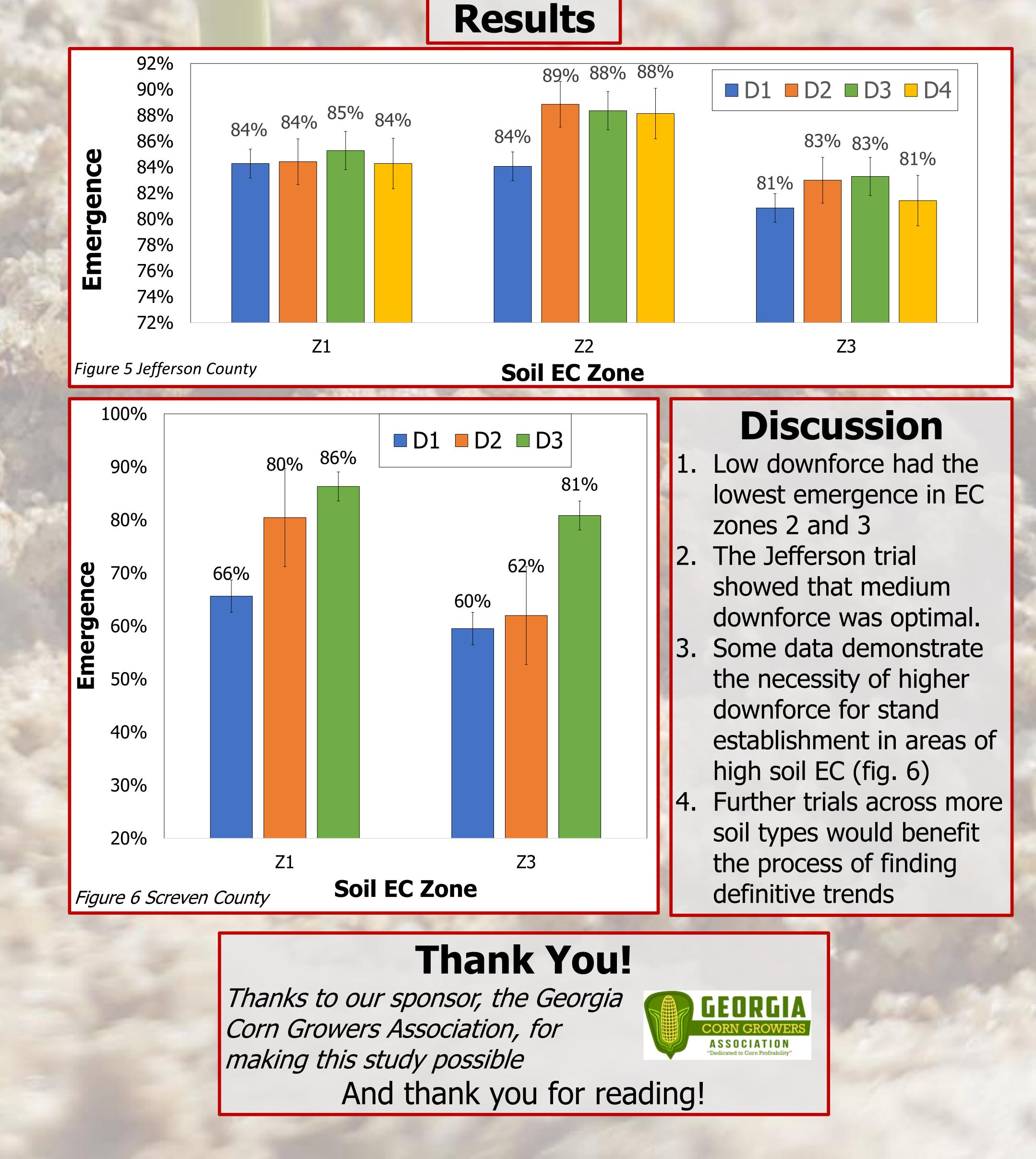
Figure 1 Soil Texture Triangle

Determine if changes in downforce across soil EC zones impact germination and stand establishment

Objective

Materials and Methods

In 2021, utilized two separate on-farm locations in Jefferson and Screven Counties, located in the Eastern Coastal Plains of Georgia



- Soil EC data were acquired from local consulting firms which used a Veris unit (fig. 2) prior to 2020 (soil EC is considered stable data for several years) Zones (low, med, and high) were created in AgLeader SMS (fig. 3 and fig. 4) Each pass during planting set a single downforce along the length of the field across all zones, this was performed across three and four downforces for three replications (Screven and Jefferson respectively).
- A Trimble Nomad was used to follow each pass to the separate zones to mark 50 ft plots for emergence
- Counted emergence at regular intervals post-cracking

